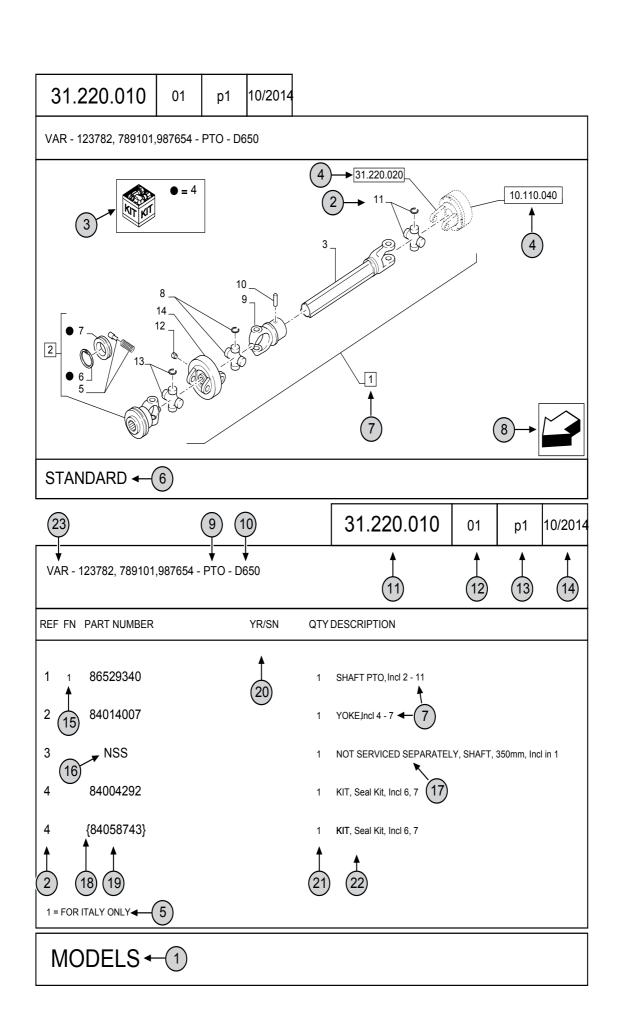
All rights reserved by **CNH Industrial**.

The information contained in this catalogue is intended to be of a general nature only. **CNH Industrial** may at any time and from time to time, for technical or other necessary reasons, modify any of the details or specifications of the product described in this catalogue.

To be sure of getting accurate, detailed and up-to-date information, an intending buyer should consult his nearest **CNH Industrial** dealer or distributor.

Single item numeration method used in this catalogue may not be used without written consent from CNH Industrial



2 Reference - Figure call-out of the part number. 3 Parts supplied in repair kits per symbol reference. 4 Part illustrated on the Page or in the Figure indicated, or calls for 31.220.020 Variations or Details. Indicates components shown in detail elsewhere in the catalogue under the figure number shown. Footnote references 5 6 Figure notes 7 1 2 Includes item(s) (See Description within partlist). 8 Orientation. (Arrow indicates front of the machine). 9 Figure description. 10 General information of the figure. Figure title number that aligns with the SRT. Standard Repair Time. 11 12 **Sequence** code within the assembly. 13 Page number within the sequence code. 14 Date of printing or updating of page (month-year). 15 Note - Relating to the Part Number. There is a key to symbols and abbreviations at the bottom of the text page. 16 Non-serviced parts. 17 Further description of the part to help confirm identification. 18 Not available as service part. 19 Part Number. 20 To be defined. 21 Total **Quantity** of the Part referred to in the page. The quantity can be replaced by the following indications: **AR** = quantity as requested. 22 Part Description. 23 Variant Codes

1

Model Number and Model Description

TABLE OF CONTENTS				
05.100.03	01	FILTERS		
05.100.03	02	CAPACITIES - BOOMER 50D		
05.100.99		INITIAL STOCKING LIST (LIST C)		
01.01	CYLINDER BLOCK			
01.01.01	1 ATTACHING HARDWARE ENGINE TO TRANSMISSION			
01.02		CAMSHAFT		
01.03		CYLINDER HEAD		
01.04		HEAD COVER		
01.05		ROCKER ARM		
01.06		CRANKSHAFT & PISTONS		
01.07		TIMING GEAR CASE		
01.08		OIL PUMP, WATER PUMP & FAN		
01.09		AIR DEFLECTOR GUARD, 55 AMP ALTERNATOR		
01.09.01		AIR DEFLECTOR FAN GUARD, 75 AMP ALTERNATOR		
01.10		ALTERNATOR ASSEMBLY		
01.10.01		ALTERNATOR KIT, 75A		
01.11		STARTING MOTOR		
01.12		BALANCER		
01.13		FUEL INJECTION PUMP & LINES		
01.13.02		FUEL INJECTOR		
01.13.03		KIT FUEL FILTER O-RING		
02.01		RADIATOR-CONDENSOR W/CAB		
02.03		FUEL TANK		
02.04		AIR CLEANER		
02.04.01		AIR CLEANER BRACKET		
02.04.02		AIR CLEANER BRACKET		
02.05		OIL COOLER		
02.05.01		OIL COOLER BYPASS VALVE & TUBES		
02.06		FUEL FILTER		
02.07		FOOT THROTTLE/PEDAL		
02.07.01		HAND THROTTLE ASSEMBLY		
02.08		EXHAUST SYSTEM		
02.09		KIT FUEL FILTER O-RING		
03.01		COMPLETE TRANSMISSION		
03.01.01		COMPLETE TRANSMISSION EXTERNAL PIPING		
03.02		REAR HOUSING ASSEMBLY		

		TABLE OF CONTENTS
03.03		REAR HOUSING ASSEMBLY
03.04		REAR PTO HYDRAULIC BLOCK
03.05		REAR HOUSING ASSEMBLY
03.06		INTERMEDIATE PLATE ASSEMBLY
03.07		REAR COVER ASSEMBLY W/MID PTO TRANSMISSION
03.07.01		REAR COVER ASSEMBLY W/MID PTO TRANSMISSION
03.07.02		REAR COVER ASSEMBLY W/O MID PTO TRANSMISSION
03.08		MID PTO
03.09		FWD SHAFT & MID PTO SHAFT
03.09.01		FWD SHAFT
03.10		FWD & MID PTO ENGAGEMENT
03.10.01		FWD ENGAGEMENT
03.11		TRANSMISSION DISENGAGEMENT
03.12		PLANETARY GEAR
03.13		PLANETARY GEAR SET
03.14		PLANETARY CARRIER
03.15		SECONDARY PULLEY OUTPUT SHAFT
03.16		PTO DRIVING SET
03.17		REAR PTO CLUTCH
03.18		BEVEL GEAR SET
03.19		DIFFERENTIAL
03.20		DIFFERENTIAL LOCK
03.21	01	LH FINAL REDUCTION HOUSING - USED ON & ABOVE PIN # Z0DB11021
03.21.01	02	RH FINAL REDUCTION HOUSING
03.22	01	RH FINAL REDUCTION HOUSING - USED ON & ABOVE PIN # Z0DB11021
03.23		FRONT HOUSING
03.23		FRONT HOUSING
03.24		SHUTTLE CLUTCH
03.25		FRONT HOUSING 45HP & 50HP
03.26		FRONT HOUSING 40 HP
03.27		HPL HOUSING ASSEMBLY
03.28		CYLINDER ASSEMBLY
03.29		INTERNAL LEVERS
03.30		TOP LINK BRACKET
03.31		CONTROL LEVERS
03.32		CONTROL VALVE

		TABLE OF CONTENTS		
03.40		FWD CONTROL SUPERSTEER LEVER		
03.50		PTO CONTROL GROUP		
03.51	DIFFERENTIAL LOCK LINKAGE			
03.52	3.52 HPL LINKAGE			
03.53	03.53 PARKING BRAKE - SINGLE PEDAL			
03.54		DUAL PEDAL BRAKE LINKAGE		
03.55		DUAL BRAKE PEDALS		
03.56		TRANSMISSION IMMERSION HEATER - 87537603		
03.57		DIA KIT, CAB PARK BREAK CONTROLS		
03.58		KIT CL3 NOISE REDUCTION		
04.05		HOUSING, FRONT AXLE, ASN ZDMB12180		
04.10	01	PINION, FRONT AXLE, ASN ZDMB12180		
04.10	02	DIFFERENTIAL, FRONT AXLE, ASN ZDMB12180		
04.11	01	FRONT AXLE, HUB, ASN ZDMB12180		
04.11	02	STEERING KNUCKLE, FRONT AXLE, ASN ZDMB12180		
04.12		DRIVE SHAFT, FRONT AXLE, ASN ZDMB12180		
04.13		SPINDLE, FRONT AXLE, ASN ZDMB12180		
04.02	01	FRONT AXLE, FWD, ASN ZDMB12180		
04.02	02	FRONT AXLE, FWD		
04.03		FRONT AXLE, SUPERSTEER		
04.05		FRONT AXLE & STEERING W/FWD		
04.05.01		POWER STEERING CYLINDER ASSEMBLY, W/FWD		
04.06		FRONT AXLE & STEERING W/SUPERSTEER		
04.06.01		POWER STEERING CYLINDER ASSEMBLY, W/SUPERSTEER		
04.08		POWER STEERING HOSES		
04.09		POWER STEERING PUMP ASSEMBLY		
04.10		FRONT DIFFERENTIAL GEARS W/FWD		
04.11		FINAL REDUCTION GEARS, W/FWD		
04.12		UNIVERSAL JOINT W/SUPERSTEER		
04.13		BEVEL GEAR		
05.23	01	LH FINAL REDUCTION HOUSING		
06.01		WIRE HARNESSES		
06.02		ELECTRICAL CONTROL SYSTEM GROUP		
06.02	01	ELECTRIC SYSTEM CONTROL		
06.03		ELECTRICAL CONTROLLER GROUP		
06.04		FUSES		

		TABLE OF CONTENTS
06.09		BATTERY & BATTERY PLATE
06.10		FRONT & REAR LAMPS
06.11		INSTRUMENT PANEL
06.18		ROTATING BEACON KIT - 710762026
06.19		WORKLIGHTS
07.01		HYDRAULIC PRESSURE FILTER & TUBING
07.01.01		HYDRAULIC PRESSURE FILTER & TUBING
07.02		HYDRAULIC SUCTION FILTER & TUBING
07.03		HYDRAULIC OIL PRESSURE SYSTEM
07.03.03		HPL DROP RATE CONTROL
07.04		HYDRAULIC OIL PUMP
07.06		3 POSITION SELF CENTERING VALVE - 710366206
07.07		4 POSITION FLOAT & DETENT VALVE - DIA KIT, P/N 719940056
07.08		REAR REMOTE #1 COMPLETING KIT - 719933036
07.08	01	KIT ASSY REMOTE VALVE NO 1
07.09		REAR REMOTE #2 COMPLETING KIT - 719935036
07.10		REAR REMOTE #3 COMPLETING KIT - 719937026
07.15		TWO FUNCTION MID-MOUNT HYDRAULIC VALVE KIT - 717654006
07.16		MID-MOUNT HYDRAULIC CONTROL VALVE - 87571203
07.17		TUBE SUPPORT BRACKET FOR MID-MOUNT TUBE KIT LESS LOADER & TOWER - 86404991
07.18		JOYSTICK
07.19		KIT HYDRAULIC SUCTION
08.01		FENDERS
08.01.01		FENDER LINERS
08.03		TOOLBOX
08.04		SMV MOUNTING
08.05		HOOD
08.06		HOOD HEADLAMPS & HARDWARE
08.11		GRILLE GUARD KIT - DIA KIT, P/N 719849056
08.11.01		CHROME GRILLE GUARD KIT - 719849206
08.12		DECALS, IDENTIFICATION
08.13		DECALS, OPERATING
08.14		DECALS, WARNING
09.01		DRAWBAR
09.02		PTO SHIELD
09.03		3 POINT HITCH & HARDWARE

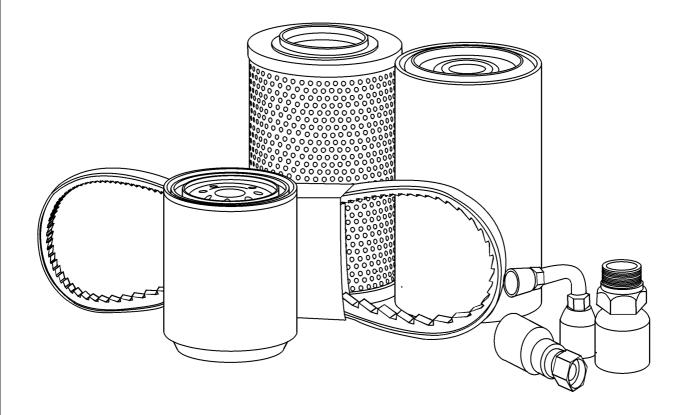
TABLE OF CONTENTS				
10.01	CAB			
10.01.02	CAB MOUNT			
10.01.04	CAB FINISHING GROUP			
10.02	ROOF			
10.03	HEADLINER			
10.04	DOOR, LH			
10.05	DOOR, RH			
10.06	REAR WINDOW			
10.08	FLOORMATS			
10.09.01	DELUXE SEAT & ARM REST KIT - 718852026			
10.09.01	DRIVER SEAT			
10.10	POD TOPS			
10.11	FRONT CONSOLE			
10.12	HOOD, REAR OUTSIDE (ONE PIECE)			
10.13	FIREWALL			
10.13.01	HORN & BRACKET			
10.14	STEERING COLUMN, TILT/TELESCOPING			
10.14.01	POWER STEERING MOTOR			
10.15	HVAC BOX			
10.15.01	HVAC			
10.15.02	HEATER, EVAPORATOR			
10.15.03	HVAC CONTROLS			
10.15.04	HOSES, HVAC			
10.15.05	HEATER HOSE FITTINGS, CLAMPS, CABLE TIE			
10.16	COMPRESSOR MOUNT			
10.17	REAR WINDSHIELD WIPER/WASHER DIA - 710642016			
10.17.01	FRONT WINDSHIELD WIPER/WASHER			
10.18	FRONT SUNVISOR			
10.20	CAB ROOF SKYLIGHT BRUSH GUARD KIT - 718002006			
10.21	STEPS			
10.22	TIE DOWN			
10.23	MODEL, DECALS 50D			
10.24 0	MODEL, DECALS 45D			
10.25	OUTSIDE MIRRORS & INSIDE MIRRORS			
11.01	FRONT WHEELS			
11.02	REAR WHEELS			

	TABLE OF CONTENTS
11.03	FRONT END WHEEL WEIGHTS - 710215016 & 718215036, WEIGHT CARRIER - 718233006 & WEIGHT ADAPTER BRACKET SUPERSTEER - 719233056
11.04	REAR WHEEL WEIGHTS, 105 LBS AG BAR & INDUSTRIAL WHEELS ONLY - 710470026
11.06	FRONT TOW HOOK - 710892016
11.07	REAR COUNTERWEIGHT BRACKET - 718740016
44.511.AB	WHEELS, REAR
44.511.AE	WHEELS, FRONT

		SECTION INDEX		
GENERAL				
05.100.03	01	FILTERS		
05.100.03	02	CAPACITIES - BOOMER 50D		

05.100.03 01 p1 7/2017

FILTERS



Verified by Parts Engineering

05.100.03 01 p1 7/2017

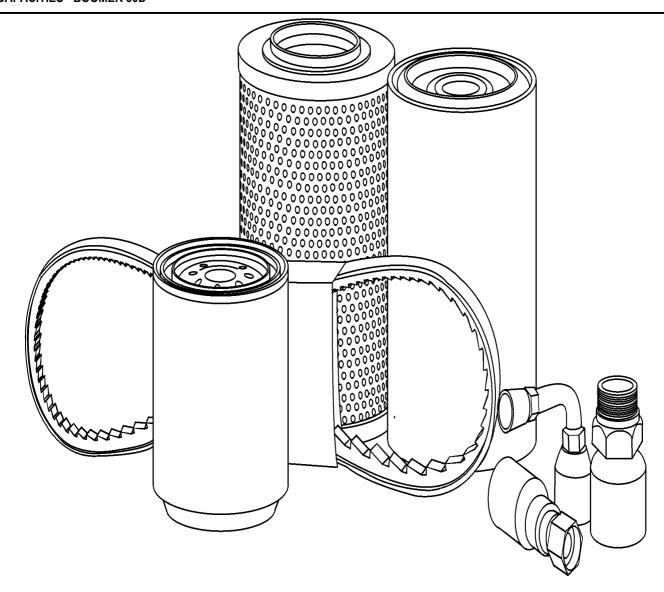
			_	_
ш	т	ᆮ	D	c

REF FN	PART NUMBER	YR/SN QTY DESCRIPTION
1	84475542	1 ENGINE OIL FILTER ENGINE OIL FILTER
2	87682998	1 AIR FILTER Primary
3	84539215	1 AIR FILTER Secondary
4	87761808	1 AIR FILTER Cab Air
5	84476005	1 HYDRAULIC OIL FILTER HYDRAULIC OIL FILTER, Pressure and Tubing
6	84476007	1 HYDRAULIC OIL FILTER HYDRAULIC OIL FILTER, Pressure Suction System
7	84477366	1 ELEMENT FUEL FILTER
8	87481356	1 FILTER TRANSMISSION FILTER, Internal Suction

BOOMER 3050-COMPACT TRACTOR - CVT TRANSMISSION W/CAB (NA) BOOMER 50D-COMPACT TRACTOR - CVT TRANSMISSION W/CAB (CAN ONLY)

05.100.03 | 02 | p1 | 7/2017

CAPACITIES - BOOMER 50D



Verified by Engineering

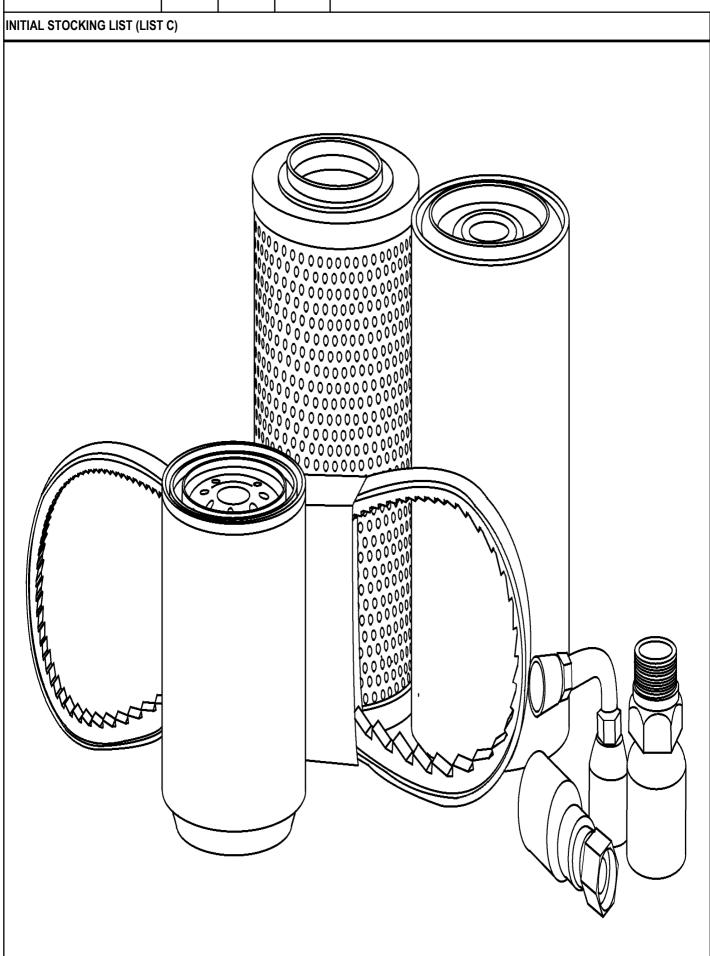
05.100.03 02 p1 7/2017

AFACITIE	S - BOOMER 50D		
REF FN	PART NUMBER	YR/SN	QTY DESCRIPTION
*	NSS		NOT SOLD SEPARAT Cooling System Capacity, 9.0 Liters (2.38 Gallons)
*	NSS		NOT SOLD SEPARAT Coolant Type, Mixture of 50% Ethylene Glycol Antifreeze and 50% Water
*	NSS		NOT SOLD SEPARAT Engine Oil Capacity 6.0 Liters (1.59 Gallons)
*	NSS		NOT SOLD SEPARAT Engine Oil Type, Ambra Master Gold SAE 10W30
*	NSS		NOT SOLD SEPARAT Fuel Tank Capacity, 49.2 Liters (13 Gallons), No.2 Diesel, Cetane
*	NSS		NOT SOLD SEPARAT Transmission Capacity, Includes Rear Axle and Hydraulics, 35.2 Liters (9.3 Gallons)
*	NSS		NOT SOLD SEPARAT Transmission Oil Type, AMBRA MULTI G 134
*	NSS		NOT SOLD SEPARAT Front Axle Differential Capacity, Fina Reduction, 5.3 Liters (1.4 Gallons)
*	NSS		NOT SOLD SEPARAT Front Axle Differential Oil Type, MULTI G 134

BOOMER 3040-COMPACT TRACTOR - CVT TRANSMISSION W/CAB (NA) BOOMER 3045-COMPACT TRACTOR - CVT TRANSMISSION W/CAB (NA) BOOMER 3050-COMPACT TRACTOR - CVT TRANSMISSION W/CAB (NA) BOOMER 45D-COMPACT TRACTOR - CVT TRANSMISSION W/CAB (CAN ONLY) BOOMER 50D-COMPACT TRACTOR - CVT TRANSMISSION W/CAB (CAN ONLY)

	SECTION INDEX				
GENERAL					
05.100.99	INITIAL STOCKING LIST (LIST C)				

05.100.99 p1 7/2017



Thanks very much for your reading,

Want to get more information,

Please click here, Then get the complete
manual



NOTE:

If there is no response to click on the link above, please download the PDF document first, and then click on it.

Have any questions please write to me: admin@servicemanualperfect.com